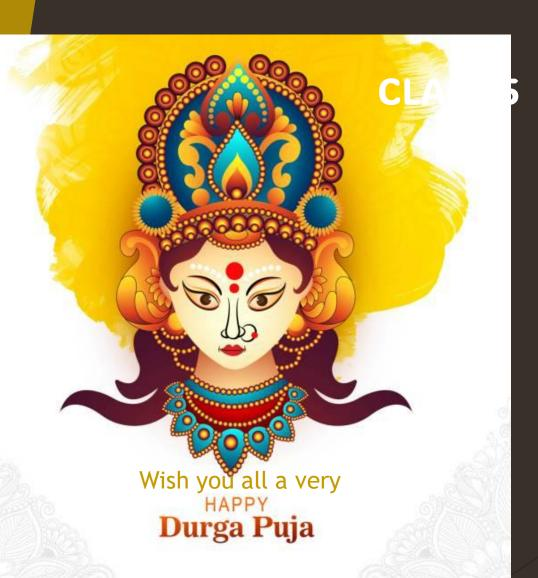
D.A.V. PUBLIC SCHOOLS

JJHARKHAND ZONE -G

D.A.V. PUBLIC SCHOOL, SEC-4, B.S. CITY

DURGA PUJA HOLIDAY HOMEWORK 2023-24



Instructions -:

- Do Durga Puja Holiday Homework in subject H.W Copy.
- Complete project works neatly and maintain a good handwriting.
- Try to bring new ideas and be as innovative as you can.

ENGLISH

- Listen to a podcast and imitate the speaking style to be spoken in the class.
- > 2.Read "Brave Boy Jitendra Kumar".
- > 3. Write one page handwriting daily.
- 4. Write five proverbs in your scrap book and decorate it.

HINDI

 1. हिंदी महीनों के नाम लिखे एवं किसी एक महीने का चित्र बनाएं ।

- 2. दशहरा में निर्मित किसी एक पंडाल पर दस पंक्तियां लिखे।
- > 3.पठित पाठों को पठन कौशल के अंतर्गत पढ़ने का अभ्यास करें ।

MATHS

- 1. Learn Tables from 2 to 20
- 2. Take a political map of India and colour following states and round off their population.

s. No.	State	Population	Population rounded off to nearest lakh	Population rounded off to nearest ten thousand
(a)	Mizoram	10,97,206	11,00,000	11,00,000
(b)	Sikkim	6,10,577		
(c)	Kerala	3,34,06,061		
(d)	Punjab	2,77,43,338		
(e)	Goa	14,58,545		
(f)	Madhya Pradesh	7,26,26,809		


3. Solve following numerical expression using your creativity in your scrap book. 5+10÷2x3-8



GENERAL SCIENCE

(General instruction)

Take a printout (coloured / black and white) of Activity A and Activity B and paste in your scrapbook.



- 1. Name any three ground water sources you can see in these pictures.
- 2. What do you think, the person is doing in image (d)?
- 3.Do you feel some wrong practices is shown in image (e)?
- 4. Write 🖄 a beautiful slogan on Save Water

GENERAL SCIENCE

Activity B

Search and encircle aquatic animals



GENERAL SCIENCE

Activity C


(Prepare a solubility wheel on a 10 cm circumference of hard colourful circle, by pasting any one material (original if possible), write name of material, it's nature (soluble / insoluble / floating / sinking).

At the back side, write your name ,class/ sec, roll no.



SOCIAL SCIENCE

- ▶ 1. Read Ch 8 and 9.
- > 2. Learn the chapters taught yet.
- Sout it (location, capital, population, language, food, dance& music, religion etc)
- 4. Make any decorative item (like flowers, butter fly, puppet etc) from tie and dye style. (references can be taken from the link given below) https://pin.it/2gEezFf



ACADEMIC CO-ORDINATOR RUPAM

A.K.JHA